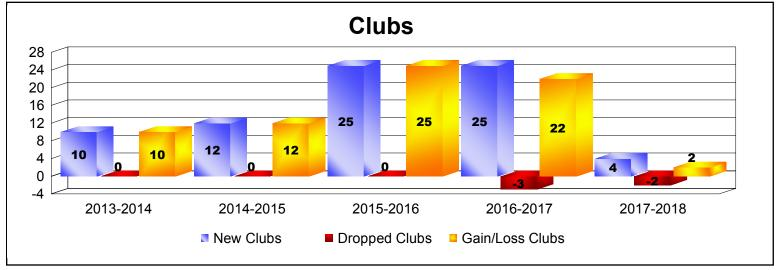
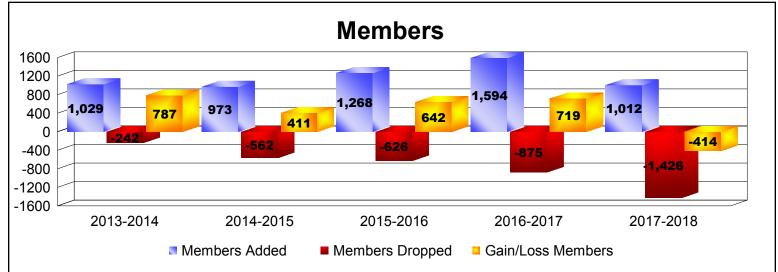
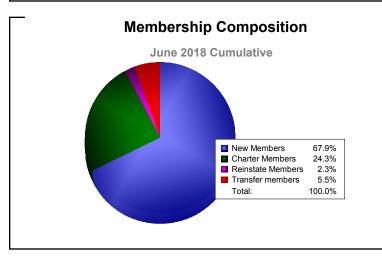
District 389

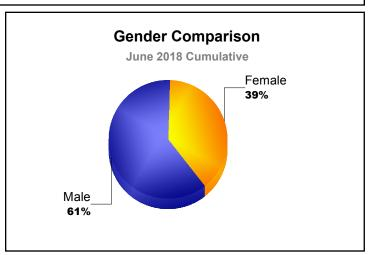
As of June 2018 Cumulative

Year	New Clubs	Dropped Clubs	Gain/ Loss Clubs	New Members	Charter Members	Reinstate Members	Transfer Members	Total Member Added	Total Members Dropped	Gain/ Loss Members
2013-2014	10	0	10	621	390	1	17	1029	-242	787
2014-2015	12	0	12	513	445	1	14	973	-562	411
2015-2016	25	0	25	428	824	8	8	1268	-626	642
2016-2017	25	-3	22	789	777	11	17	1594	-875	719
2017-2018	4	-2	2	687	246	23	56	1012	-1426	-414
Average	15	-1	14	608	536	9	22	1175	-746	429





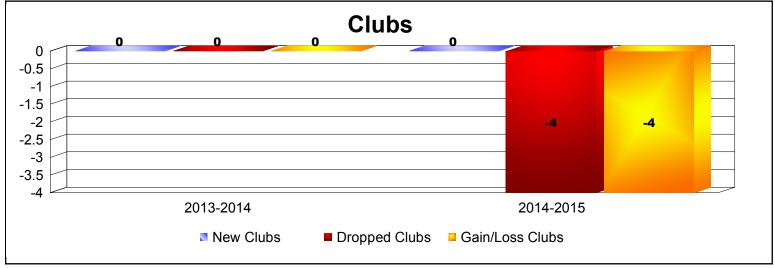


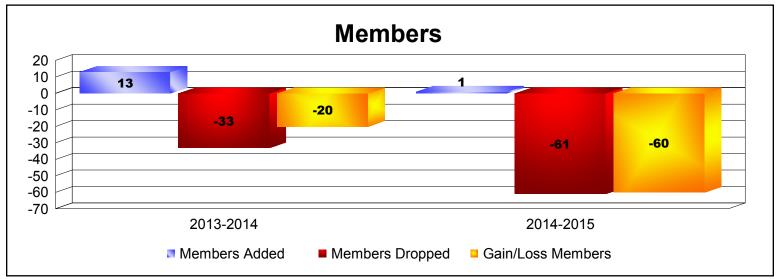


MBR0065 Page 1 of 2 8/27/2018 9:24:59AM

District 389 As of June 2018 Cumulative

Year	New Clubs	Dropped Clubs	Gain/ Loss Clubs	New Members	Charter Members	Reinstate Members	Transfer Members	Total Member Added	Total Members Dropped	Gain/ Loss Members
2013-2014	0	0	0	11	2	0	0	13	-33	-20
2014-2015	0	-4	-4	0	1	0	0	1	-61	-60
Average	0	-2	-2	6	2	0	0	7	-47	-40









MBR0065 Page 2 of 2 8/27/2018 9:24:59AM